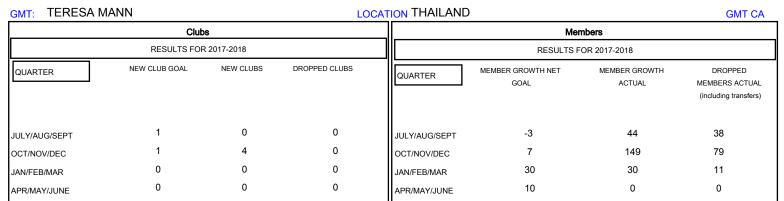
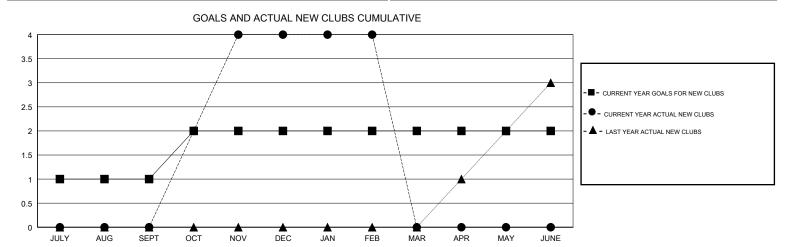


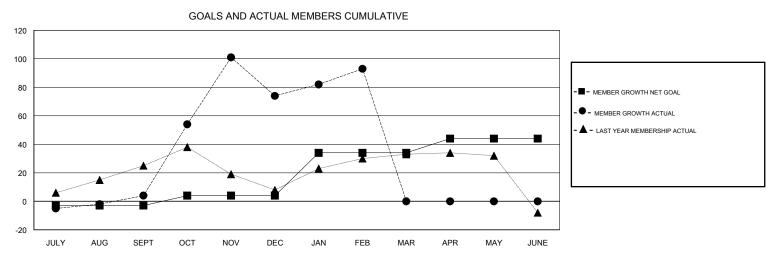
## MONTHLY MEMBERSHIP PROGRESS REPORT

## District 310 E

Results as of: 02/28/2018







DROPPED CLUBS: 0		33 CLUBS OF 57 ADDED 1 OR MORE NEW MEMBERS	GENDER DISTRIBUTION           MALE         675 (45.61%)           FEMALE         805 (54.39%)	
DROPPED MEMBERS			Women Percentage Fiscal Year Goal: 53%	
DECEASED	3	CLICK HERE FOR CUMULATIVE  MEMBERSHIP DATA	TOTAL FAMILY UNIT MEMBERS	79
CLUB CANCELLED	0			44
OTHER	125		FAMILY MEMBERS PAYING HALF  DUES	
TOTAL	128			